

Characterisation of the Agulhas Current as a Resource for Marine Energy Extraction

Renewable Energy Post-Graduate Symposium



I. Meyer J.L. Van Niekerk 13/07/2015





Content

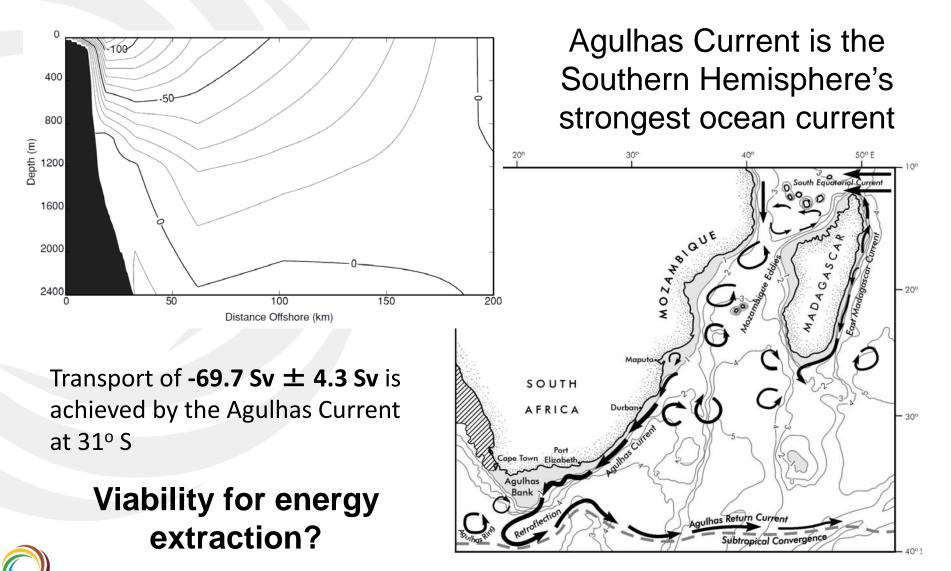
- The Agulhas Current
- Measurements and Assessment Method
- Results
- Technology Readiness
- Capacity Factor
- Conclusion

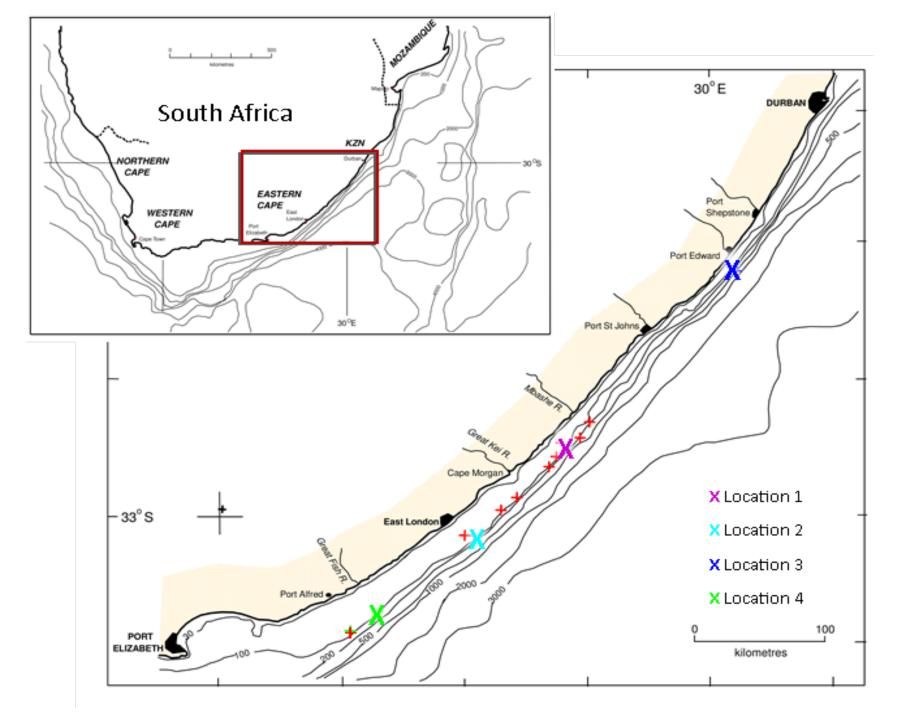


CENTRE FOR RENEWABLE AND SUSTAINABLE ENERGY STUDIES 2015/07/13

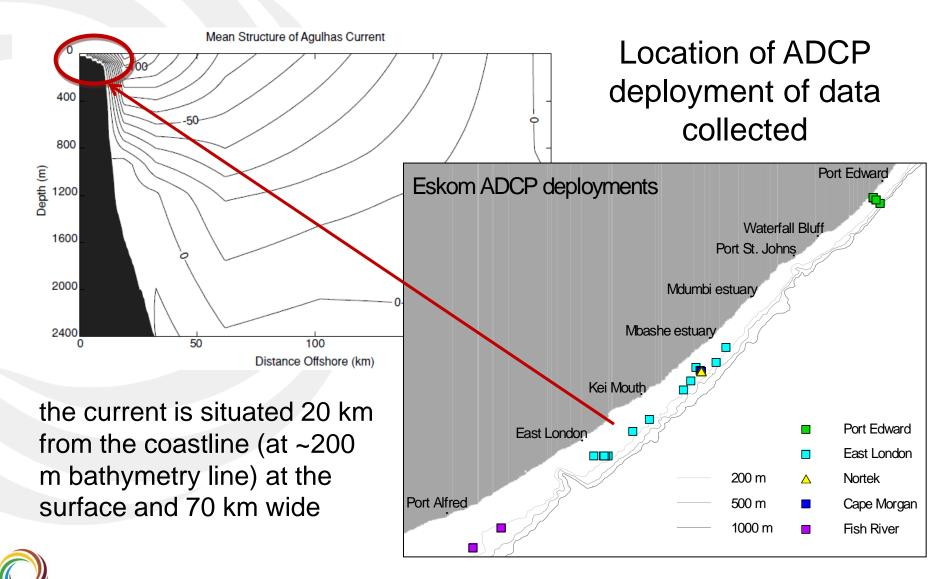


Ocean Current Energy around SA





Agulhas Current: Data Analysed

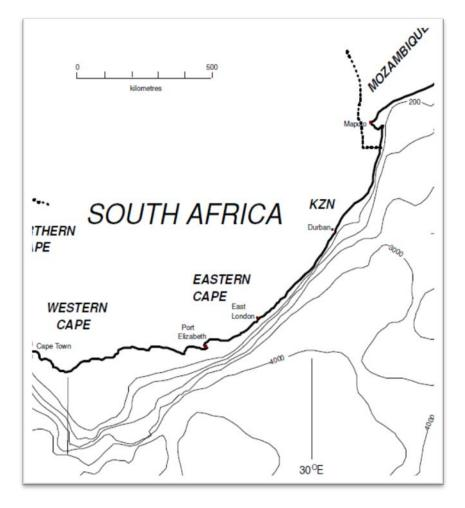


CENTRE FOR RENEWABLE AND SUSTAINABLE ENERGY STUDIES



Agulhas Current: Characteristics

- Poleward flowing Under Current
- The continental shelf narrows between Durban and Port Elizabeth
 - also helps stabilize the Agulhas
 Current in this region and no regular
 wide meanderings are present.
- Destabilizing Region: The Natal Bight
 - This area has a wider continental shelf and the shelf's morphology change destabilizes the current, resulting in infrequent formation of Natal Pulses
 - Large cyclic meanders which travel down the coast and can displace the current core by 150-200 km seawards







Some basic findings

	Location 1 CM		Location 2 EL	Location 3 PE	Location 4 FR
Location	-32.507, 28.832		-33.150 28.099	-31.196, 30.175	-33.703, 27.298
Period	2006/05/11 2007/06/05	2009/03/23 2010/09/13	2007/08/18 – 2009/03/22	2005/09/08 – 2006/09/09	2008/04/01 – 2010/03/04
Sea bed depth [m]	84.16	84.16	85.00	61.00	92.20
Mean [m/s]	1.48	1.46	1.4	0.95	0.97
Median [m/s]	1.59	1.6	1.54	1.03	0.94
Standard Deviation [m/s]	0.53	0.59	0.61	0.42	0.54
Maximum [m/s]	2.7	2.82	2.83	1.92	2.77



7



How to Analyse the data?

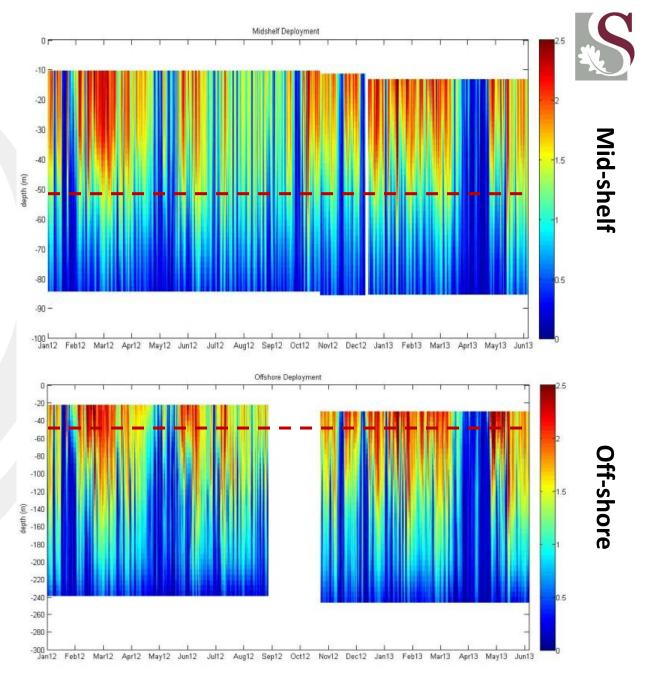
	Location	Bin Resolution	Distance from Shore	Time Period	Sounding Depth
1	Mid-shelf	2 m	14 km	2012/01/24 2013/06/30	91 m
2	Edge of shelf (off-shore)	6 m	19 km	2012/01/24 2013/06/30	255 m

Parameters of Interest		
Velocity magnitude	Probability of Exceedance	
Current Direction	Directional Roses	
Percentage Current Reversals	$\frac{\sum_{i=1}^{N} \left \theta_i - \overline{\theta} \right > \frac{\pi}{2}}{N}$	
Power Density	$P_d = \frac{1}{2}\rho v_{ins}^3$	
Capacity Factor	$C_{f} = \frac{\sum_{i=1}^{N} Power \ produced}{\sum_{i=1}^{N} Turbine \ rated \ power}$	



Results: Current Magnitude

- Notice the presence of Natal Pulses
- The affects of this phenomenon on the extractable power will be significant

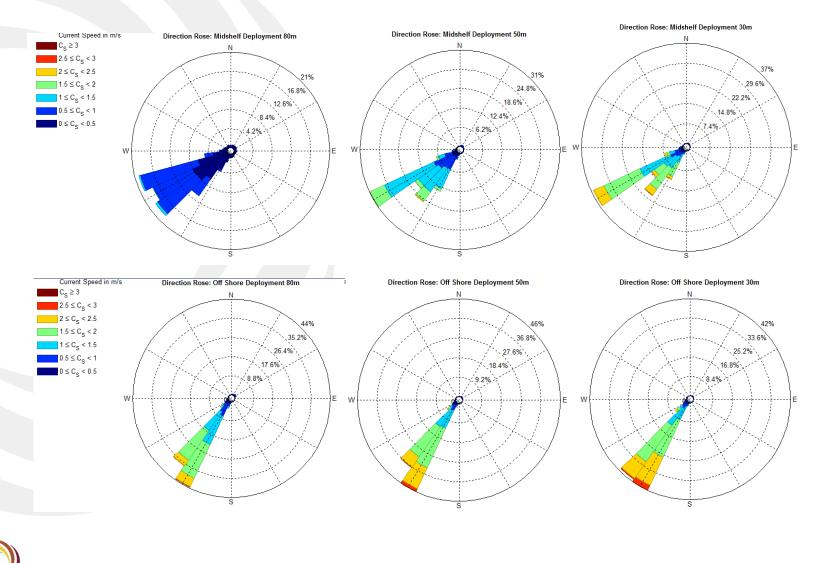


2015/07/13

CENTRE FOR RENEWABLE AND SUSTAINABLE ENERGY STUDIES



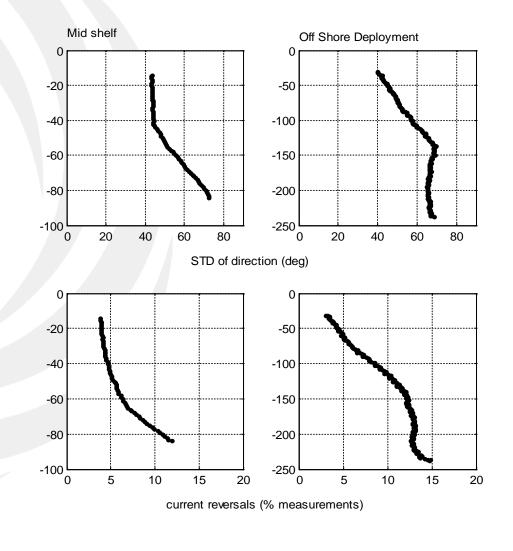
Results: Current Direction



Off-shore

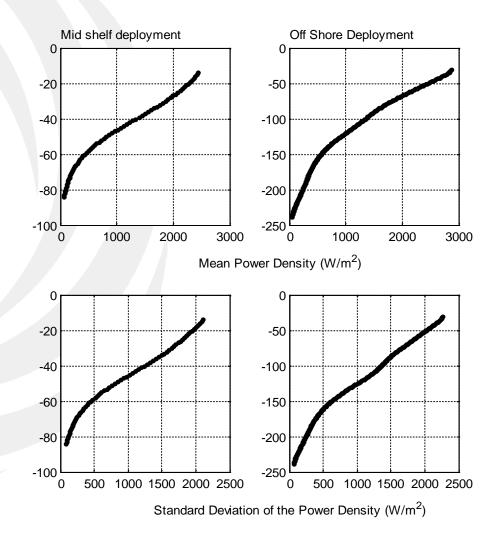


Results: Percentage Current Reversals





Results: Power density






Technically Extractable Power

- Capacity factor depends on the available technology
- Ocean current technology very immature
- Can transfer lessons learnt and some technology development from the tidal industry
- Challenges? Mooring depth, lower velocity current



CENTRE FOR RENEWABLE AND SUSTAINABLE ENERGY STUDIES 2015/07/13







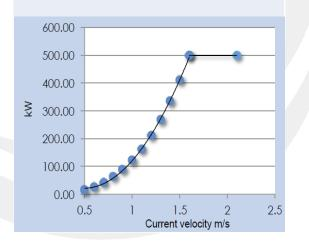
Results: Capacity Factor

DG-12

Rated: 500 kW

Cut-in speed: 0.4 m/s

Rated speed: 1.6 m/s

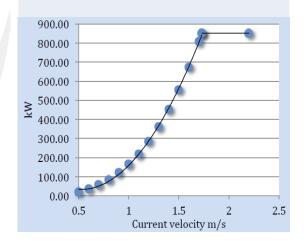


DG-14

Rated: 850 kW

Cut-in speed: 0.4 m/s

Rated speed: 1.73 m/s



The price of energy availability coupled with the price per kWh of generated electricity must also be examined when selecting the rated power size of the turbine



Capacity Factor

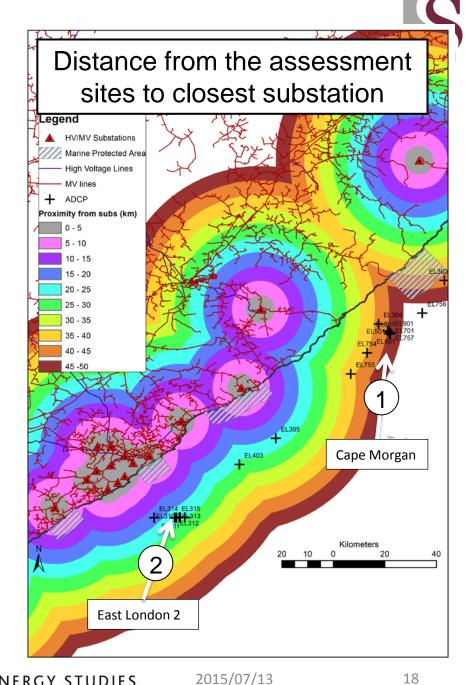
Depth	Minesto 850 kW Dee 1.7	Other Renewable Energy Capacity Factors		
	Mid-Shelf Location	Off-Shore Location		
30 m	48.5%	71.0%	Tidal	20-30%
50 m	28.6%	65.1%	Wave	15-22%
Depth	Minesto 500 kW Deep Green rated speed of 1.6 m/s		Wind	30-45%
	Mid-Shelf Location	Off-Shore Location		
30 m	54.4%	75.6%		
50 m	33.8%	70.3%		

Although the capacity factor of the off-shore site is higher than that of the mid-shelf location, the economics of the longer sea cable and increased mooring challenges must be taken into consideration when deciding on an optimal deployment location.



Other contributing factors

- Geotechnical and **Mooring Concerns**
- Shipping Routes
- Commercial fishing activities
- Existing infrastructure that can consume the generated energy
- Environmental concerns





CENTRE FOR RENEWABLE AND SUSTAINABLE ENERGY STUDIES



Conclusion

- The found estimated capacity factors compare well to other renewable energy resources
- Although promising capacity factors can be achieved with the Minesto Deep Green turbines, there is great uncertainty surrounding the survivability and mooring challenges of this technology.





Further Research

- It is recommended that **further technology development** be carried out with specific focus on suitable technology for ocean current applications.
- It is recommended that a **detailed economic assessment** be carried out to determine whether the increased mooring challenges and longer length of undersea cabling is justified by the increased power output at the off-shore site.

It has been shown that this current holds potential to make a significant contribution to the South African electricity grid.



Questions?

Email: imke@sun.ac.za

TE CHINES